

Risk Adjustment for EDS & RAPS User Group



Thursday
February 16, 2017
2:00 p.m. – 3:00 p.m. ET



Introduction

Session Guidelines

- ➤ This is a one hour User Group for MAOs submitting data to the Encounter Data System (EDS) and the Risk Adjustment Processing System (RAPS)
- ➤ There will be opportunities to submit questions via the webinar Q&A feature
- For questions regarding content of this User Group, submit inquiries to CMS at: EncounterData@cms.hhs.gov or RiskAdjustment@cms.hhs.gov
- ➤ User Group slides and Q&A documents are posted on the CSSC Operations website under Medicare Encounter Data>User Group and Risk Adjustment Processing System>User Group
- ➤ Please refer to http://tarsc.info for the most up-to-date details regarding training opportunities, session dates, and registration information

Agenda

- >Introduction
- ➤ CMS Updates
- > RAPS Overview
 - Reports & Submission Guidelines
- > EDS Overview
 - Reports & Submission Guidelines
- ➤ Data Submission Timelines
- **>**Q&A Session



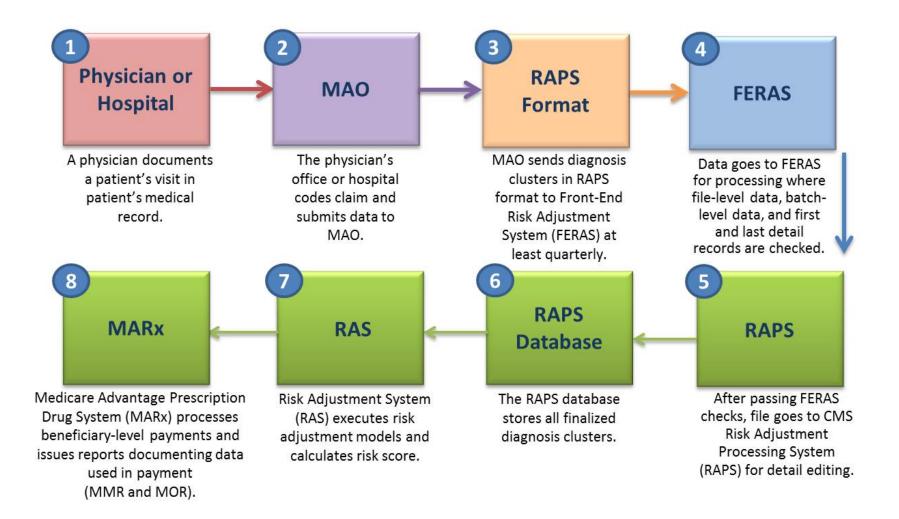
RAPS Overview

Risk Adjustment

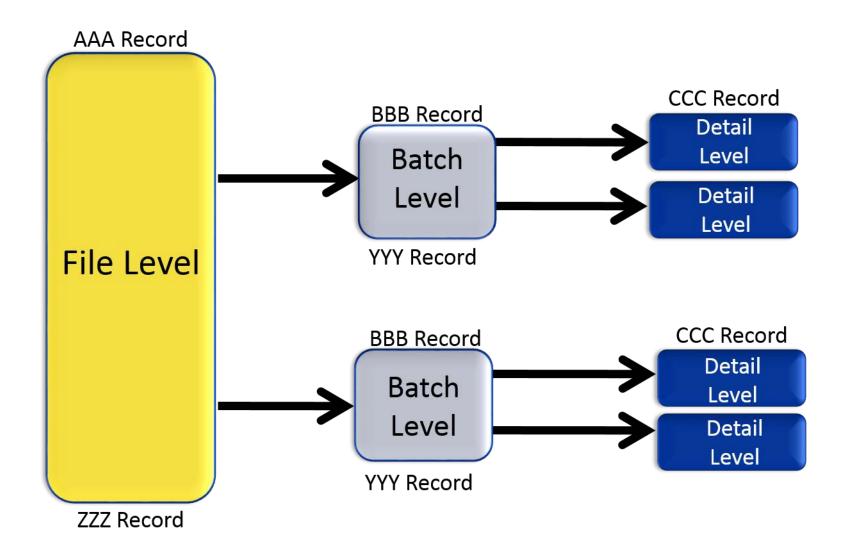
Risk Adjustment:

- Used to adjust plan bids and to adjust all MA and Part
 D payments
- –Medicare risk adjustment is prospective, meaning diagnoses from the previous year, along with demographic information, are used to predict the relative cost of each beneficiary in the payment year

RAPS Process Flow Overview



RAPS File Logic



RAPS Format

File Layout Record Types:

- AAA File Header
- BBB Batch Header
- CCC Detail
- YYY Batch Trailer
- ZZZ File Trailer

		AAA RECORD		
FIELD NO	FIELD NAME	POSITION	PICTURE	VALUE
1	RECORD-ID	1 - 3	X(3)	'AAA'
2	SUBMITTER-ID	4 – 9	X(6)	`Shnnnn'
3	FILE-ID	10 – 19	X(10)	
4	TRANSACTION-DATE	20 – 27	9(8)	'CCYYMMDD'
5	PROD-TEST-IND	28 - 31	X(4)	'PROD' Or 'TEST' Or 'CERT'
6	FILE-DIAG-TYPE	32 – 36	X(5)	'ICD9' Or 'ICD10'
7	FILLER	37 – 512	X(476)	SPACES
		BBB RECORD		
FIELD NO.	FIELD NAME	POSITION	PICTURE	VALUE
1	RECORD-ID	1 – 3	X(3)	'888'
2	SEQ-NO	4 - 10	9(7)	Must begin with '0000001'
3	PLAN-NO	11 - 15	X(5)	'Hnnnn'
4	FILLER	16 - 512	X(497)	SPACES
	110001	10 012	74.57	377625
		CCC RECORD		
FIELD NO.	FIELD NAME	POSITION	PICTURE	VALUE
1	RECORD-ID	1 - 3	X(3)	,ccc,
2	SEQ-NO	4 – 10	9(7)	Must begin with '0000001'
3	SEQ-ERROR-CODE	11 - 13	X(3)	SPACES
4	PATIENT-CONTROL-NO	14 - 53	X(40)	Optional
5	HIC-NO	54 - 78	X(25)	
6	HIC-ERROR-CODE	79 – 81	X(3)	SPACES
7	PATIENT-DOB	82 - 89	X(8)	'CCYYMMDD'
8	DOB-ERROR-CODE	90 - 92	X(3)	SPACES
9 – 15	DIAGNOSIS-CLUSTER (10	93 - 412		
	OCCURRENCES)			
9.0	PROVIDER-TYPE		X(2)	HOSPITAL IP PRINCIPAL = 01 HOSPITAL IP OTHER = 02 HOSPITAL OP = 10 PHYSICIAN = 20
9.1	FROM-DATE		9(8)	'CCYYMMDD'
9.2	THRU-DATE		9(8)	'CCYYMMDD'
9.3	DELETE-IND		X(1)	SPACE or 'D'
9.4	DIAGNOSIS-CODE		X(7)	ICD-9 or ICD-10
9.5	DIAG-CLSTR-ERROR-1		X(3)	SPACES
9.6	DIAG-CLSTR-ERROR-2		X(3)	SPACES
16	CORRECTED-HIC-NO	413 - 437	X(25)	SPACES
17	FILLER	438 - 512	X(75)	SPACES
	1	YYY RECORD		
FIELD NO	FIELD NAME	POSITION	PICTURE	YALUE 'YYY'
1	RECORD-ID	1 - 3	X(3)	
2	SEQ-NO PLAN-NO	4 - 10	9(7)	Must begin with '0000001' 'Hnnnn'
3	CCC-RECORD-TOTAL	11 - 15	X(5)	nnnn
3	CCC-RECORD-TOTAL	16 – 22	9(7) X(490)	SPACES
4		22 E 12		SPACES
	FILLER	23 - 512	74,430)	
5	FILLER	ZZZ RECORD		
5 FIELD NO	FILLER	ZZZ RECORD POSITION	PICTURE	VALUE
5 FIELD NO	FILLER FIELD NAME RECORD-ID	ZZZ RECORD POSITION 1 - 3	PICTURE X(3)	'ZZZ'
FIELD NO 1 2	FILLER FIELD NAME RECORD-ID SUBMITTER-ID	ZZZ RECORD POSITION 1 - 3 4 - 9	PICTURE X(3) X(6)	
5 FIELD NO	FILLER FIELD NAME RECORD-ID	ZZZ RECORD POSITION 1 - 3	PICTURE X(3)	'ZZZ'

Required Minimum Data Elements for RAPS Submission

- Health Insurance Claim Number (HICN)
- Acceptable Provider Type
- "From" Date of Service (DOS)
- "Through" Date of Service
- Diagnosis Code (ICD-10)
 - ICD-10- starting with DOS of 10/1/15

RAPS Submission Flow



The physician's office or hospital codes claim and submits data to MAO.

MAO sends diagnosis clusters in RAPS format to Front-End Risk Adjustment System (FERAS) at least quarterly. Data goes to FERAS for processing where file-level data, batch-level data, and first and last detail records are checked.



RAPS Reports

RAPS Reports

Туре	Report
FERAS	FERAS Response
RAPS Transaction	RAPS Return File
	RAPS Transaction Error Report
	RAPS Transaction Summary Report
	RAPS Duplicate Diagnosis Cluster Report
RAPS Management	RAPS Monthly Plan Activity Report
	RAPS Cumulative Plan Activity Report
	RAPS Monthly Error Frequency Report
	RAPS Quarterly Error Frequency Report

FERAS Response Report

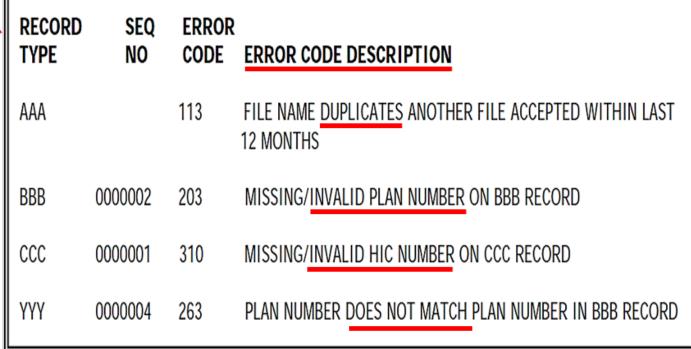
REPORT: FERAS-RESP FRONT END RISK ADJUSTMENT SYSTEM

RUN DATE: 20040304 FERAS RESPONSE REPORT

SUBMITTER ID: SH9999

FILE-ID: 0000000001

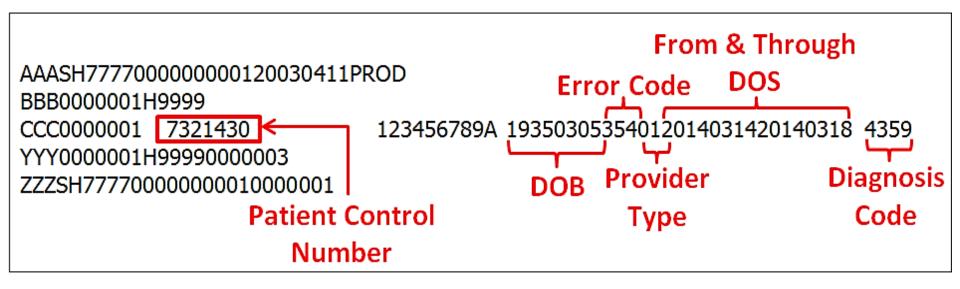




RAPS Transaction Processing Reports

Report	Description
RAPS Return File	 Contains the entire submitted transaction Identifies 300, 400, and 500-level errors Provided in a flat file layout Received by the end of the next processing day following submission
RAPS Transaction Error Report	 Communicates errors found in CCC records during processing Displays only 300, 400, and 500-level error codes Provided in a report layout Received by the end of the next processing day following submission
RAPS Transaction Summary Report	 Summarizes the disposition of diagnosis clusters Provided in a report layout Received by the end of the next processing day following submission
RAPS Duplicate Diagnosis Cluster Report	 Identifies diagnosis clusters with 502-error message Clusters accepted into the system, but not stored in the RAPS database Provided in a report layout Received by the end of the next processing day following submission

RAPS Return File



RAPS Transaction Error Report

REPORT: RAPS002 **ICD9** RUN DATE: 20040523			TION ERRORREPO			PAGE: 22 DATE: 20040521
SUBMITTER ID: SH9999 FIL	EID:000000001 PLA	N ID: H9999 BAT	CH NUMBER: 000000	01		
SEQ SEQ PATIENT CONTRO NO ERR NUMBER	DL HIC HIC DOE NUMBER ERR	B DOB PRVI ERR TYPE	D FROM THRU DATE DATE	DEL DGNS IND CODE		OGNS MAEAMAEA CORRECTED ERR2 CD ERR HIC
0000003	9999999999 353 1930 00001234567890123456		2004010120040105	4823		Α
0000005		0217 01	20040212 20040225	486	408	Α
		02 02	2004021220040225 2004031220040325		408	
0000007	66666666D 1930	01206 20 20	2004010120040105 2004041120040422		491 408	409
END OF FILE						

RAPS Transaction Summary Report

RISK ADJUSTMENT PROCESSING SYSTEM TRANSACTION SUMMARY REPORT

REPORT: RAPS001 **ICD9**

RUN DATE: 20040503 TRANS DATE: 20040430

SUBMITTER ID SH7777 PLAN ID: H9999 FILE ID: 0000000001

PROVIDER TYPE	Principal Inpatient	Other Inpatient	Outpatient	Physician	Unidentified	Total
TOTAL SUBMITTED	870	3480	629	348	2	5329
TOTAL REJECTED	26	104	18	13	2	163
TOTAL ACCEPTED	842	3367	606	333	0	5148
TOTAL STORED	840	3335	581	320	0	5076
TOTAL MODEL STORED	295	1167	203	112	0	1777
TOTAL DELETE ACPTD	2	2	0	2	0	6
TOTAL DELETE RICTD	0	7	5	0	0	12

RAPS Duplicate Diagnosis Cluster Report

REPORT: RAPS003 **ICD9** RUN DATE: 20030523 RISK ADJUSTMENT PROCESSING SYSTEM DUPLICATE DIAGNOSIS CLUSTER REPORT

PAGE: 22

TRANSDATE: 20030521

SUBMITTER ID:SH9999 FILE ID: 0000000001 PLAN ID: H9999 BATCH NUMBER: 0000001

SEQ PATIENT CONTROL HIC PVDR FROM THRU DEL DGNS DGNS CORRECTED NUMBER NUMBER DOB TYPE DATE DATE IND CODE ERR HIC

0000003 99999999A 19301206 01 2004010120040105 4823 502

19

RAPS Management Reports

REPORT	DESCRIPTION
RAPS Monthly Plan Activity Report	 Provides monthly summary of the status of submissions by Submitter ID and Plan Number Provided in a report layout Available for download the second business day of the month Generated only when plan has activity in current month
RAPS Cumulative Plan Activity Report	 Provides cumulative summary of the status of submissions by Submitter ID and Plan Number Provided in a report layout Available for download the second business day of the month Generated only when plan has activity for the month of the report
RAPS Monthly Error Frequency Report	 Provides a monthly summary of all errors associated with files submitted in test and production Provided in a report layout Available for download the second business day of the month
RAPS Quarterly Error Frequency Report	 Provides a quarterly summary of all errors on all file submissions within the 3-month quarter Provided in a report layout Available for download the second business day of the month following each quarter

RAPS Monthly Plan Activity Report

RUN DATE: 20040402

RAPS Monthly Plan Activity Report

CMS RAPS ADMINISTRATION FRAPS MONTHLY PLAN ACTIVITY REPORT SERVICE FOR THE MONTH OF MARCH, 2004

PLAN NO:	H7777								
SUBMITTER ID:	SH7777	7		FOR THE MONTH	OF MARCH, 20	04			
PROVIDER TYPE/TOI		JANUARY	FEBRUARY	MARCH	APRIL	MAY	JUNE	TOTAL	
PRINCIPAL INPATIE	A COLOR OF THE PARTY OF THE PAR								
TOTAL SUBMITTED)	1297	1301	293	0	0	0	2891	
TOTAL REJECTED		26	26	0	0	0	0	52	
TOTAL ACCEPTED		1261	1275	288	0	0	0	2824	
TOTAL STORED		1235	1269	283	0	0	0	2787	
TOTAL MODEL STO	DRED	432	444	99	0	0	0	975	
TOTAL DELE ACPI	CD	10	0	5	0	0	0	15	
TOTAL DELE RJCI	D	0	0	0	0	0	0	0	
OTHER INPATIENT									
TOTAL SUBMITTED)	8431	13489	411	0	0	0	22331	
TOTAL REJECTED		169	270	3	0	0	0	442	
TOTAL ACCEPTED		8262	13219	405	0	0	0	21886	
TOTAL STORED		8261	13216	404	0	0	0	21881	
TOTAL MODEL STO	RED	2891	4625	141	0	0	0	7657	
TOTAL DELE ACPI	CD.	0	0	1	0	0	0	1	
TOTAL DELE RJCI	D	0	0	2	0	0	0	2	
OUTPATIENT									
TOTAL SUBMITTED)	23415	17342	84	0	0	0	40841	
TOTAL REJECTED		351	260	3	0	0	0	614	
TOTAL ACCEPTED		23064	17081	81	0	0	0	40226	
TOTAL STORED		20989	15199	77	0	0	0	36265	
TOTAL MODEL STO	DRED	7346	5320	27	0	0	0	12693	
TOTAL DELE ACPI	CD	0	0	0	0	0	0	0	
TOTAL DELE RJCI	D	0	1	0	0	0	0	1	

RAPS Cumulative Plan Activity Report

1REPORT: RAPM0020	**TCD10**		CMS RAPS	ADMINISTRA	TTON		
PAGE: 1	10210		OILD TULE	111111111111111111111111111111111111111	4101		
RUN DATE: 20100818		RZ.	PS CUMULATIVE	PLAN ACTIV	TTY REPORT		
SERVICE YEAR: 2009							
SERVICE IMPRI EDUS							
PLAN NO:	ноооо		FOR PERIOD E	NDING JULY	31. 2010		
PROVIDER TYPE/TOTALS		FEBUARY		APRIL	MAY	JUNE	TOTAL
PRINCIPAL INPATIENT		222001212				002.2	20212
TOTAL SUBMITTED	2	8	18	196	0	0	224
TOTAL REJECTED	2	8	18	196	õ	ก	224
TOTAL ACCEPTED	0	õ	0	0	o	Õ	0
TOTAL STORED	ດ	ก	ő	ő	ő	õ	ő
TOTAL MODEL STORE	_	ก	ő	ő	ő	กั	ő
TOTAL DELE ACPTD	0	ก	ñ	ก	ñ	ก	ő
TOTAL DELE RUCTD	ñ	ő	ő	ő	ő	ก	ก
TOTAL DELL ROOTS	· ·	Ü	· ·	· ·	Ü		ŭ
OTHER INPATIENT							
TOTAL SUBMITTED	18	66	98	1284	0	0	1466
TOTAL REJECTED	18	66	98	1284	o	ő	1466
TOTAL ACCEPTED	0	ถ	0	0	ñ	ດ	0
TOTAL STORED	ິດ	ດ	Ô	0	ก	ñ	o
TOTAL MODEL STORE		ő	ő	ő	o	ő	ő
TOTAL DELE ACPTD	0	0	0	0	0	0	0
TOTAL DELE RUCTD	ດ	ő	Ô	ő	Ô	ດ	ő
TOTAL DELLE ROCTO	ě		·	·	ū	·	ŭ
OUTPATIENT							
TOTAL SUBMITTED	40	44	246	876	0	0	1206
TOTAL REJECTED	40	44	246	876	Õ	ถ	1206
TOTAL ACCEPTED	0	0	0	0	ő	ñ	0
TOTAL STORED	ő	õ	ő	ō	Õ	õ	ő
TOTAL MODEL STORE	_	ก	ñ	ő	ő	กั	ő
TOTAL DELE ACPTD	ິດ	ถ	ñ	กั	ถ	ก	ő
TOTAL DELE RJCTD	ñ	ก	ñ	ō	ก	ñ	ก
TOTAL DELLE ROOTS	· ·	Ü	Ü	· ·	Ü		ŭ
PHYSICIAN							
TOTAL SUBMITTED	70	110	284	714	2	0	1180
TOTAL REJECTED	70	110	284	714	2	õ	1180
TOTAL ACCEPTED	0	0	201	0	Õ	ก	0
TOTAL STORED	ດ	ő	ő	ő	Ô	ő	ő
TOTAL MODEL STORE		ດ	ດ	ő	Õ	ก	ő
TOTAL DELE ACPTD	0	ő	o	ő	o	ő	ő
TOTAL DELE RUCTD	ő	ő	Õ	ő	Õ	ດ	ő
TOTAL DELE ROCTO			ū	·	v	v	0

RAPS Monthly Error Frequency Report

REPORT: RAPSOU4M PALMETO GBA]PAGE: 1

RUN TIME: 13.31.06 RISK ADJUSTMENT PROCESSING RUN DATE:20050219

ERROR FREQUENCY SUMMARY

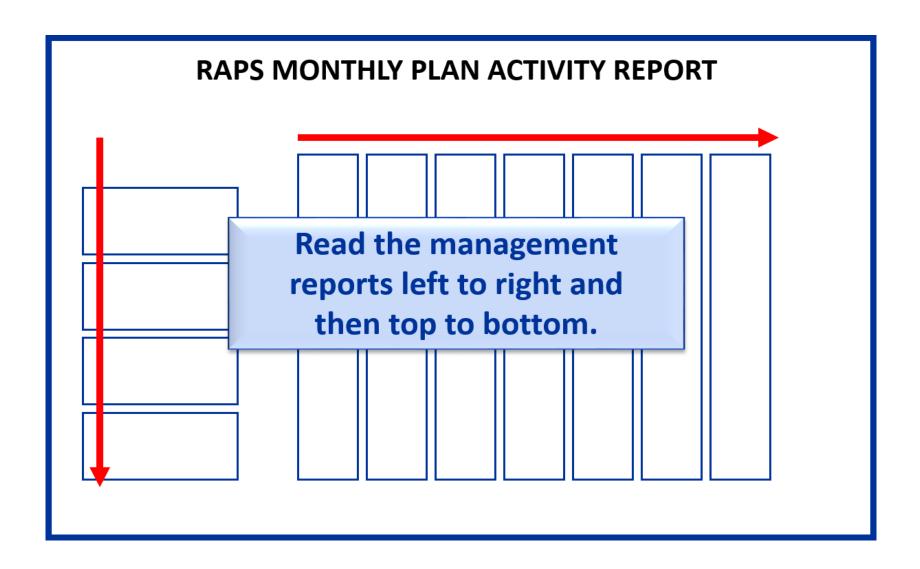
SUBMITTER ID: SH9999 FOR THE MONTH OF APRIL, 2005

PLAN NO: H9999

TOTAL CCC RECORDS: 4,647 TOTAL DIAGNOSIS: 17,660 TOTAL ACCEPTED: 15,403 TOTAL REJECTED:2,257

ERROR	<==PROVIDE	ER TYPE XX==><==PROVIDER	! TYPE 01==>≺==PROVIDER T	YPE 02==><==PROVIDER T	YPE 10==><==PROVIDER TYPE 20==>
CODE	<=UNKNOWN	PROV TYPE=> < PRINCIPAL	INPATIENT> <==OTHER INPA	TIENT==> <====OUTPATI	ENT====><=====PHYSICIAN =====>
353	75	0	0	0	0
354	0	7	38	108	618
403	0	1	0	0	0
408	0	14	79	132	859
409	0	0	0	116	782
410	0	12	67	110	980
460	0	0	0	5	12
500	6	0	0	0	0
501	0	18	148	578	2,297
502	0	5	63	97	1,741

Analysis of RAPS Management Reports



Correcting Rejected Data

- Rejected data are reflected in cumulative totals for the appropriate month and number of total rejections
- When a cluster is counted as stored, it remains part of the stored count on the Cumulative Plan Activity Report, even if it is deleted
- Deleted clusters are included in total stored and total deleted
- Reports can help identify internal processes affecting data collection and submission, as well as external issues affecting data collection

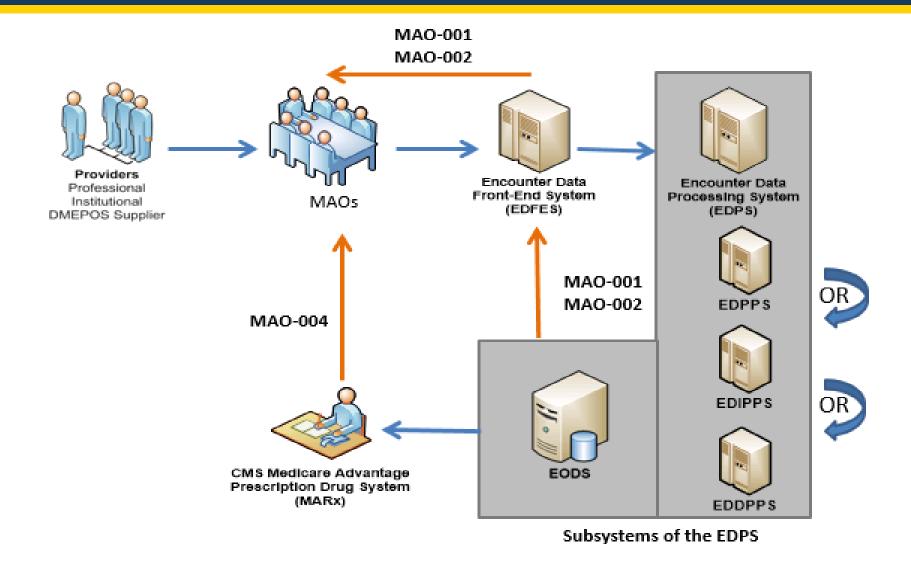
Plan Reminders

- Plans are responsible for downloading and maintaining reports.
- Plans should correct errors and resubmit as soon as possible.



EDS Overview


EDS Overview - Process Flow



837 5010 Format Requirements

Encounter Data:

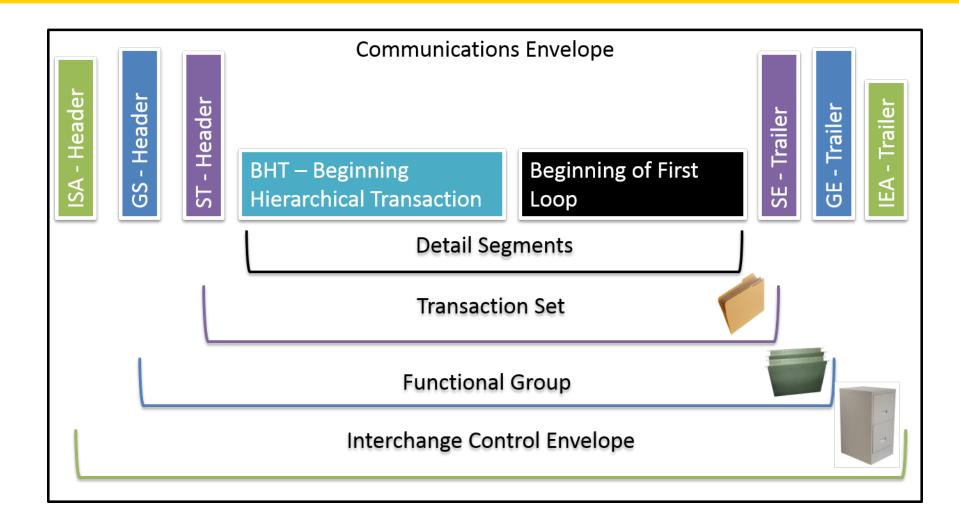
- must be submitted in the ANSI X12 837 5010 format
- must contain minimum data elements
- must also adhere to the TR3 transmission structure



Submission Format

- The 5010 837 submission format is comprised of:
 - Interchange Control Group (ISA/IEA)
 - Functional Group (GS/GE)
 - Transaction Set (ST/SE)
 - Detail Segment (BHT)
 - Loop, segments, and data elements
- The Interchange Acknowledgement, Functional Acknowledgement, and Proprietary Error Reports address errors contained within the ANSI X12 5010 837 submission

EDS Transmission Envelope Structure



EDS Submission Frequency

 MAOs are required to submit encounter data on a frequency based on the contract's enrollment size

Number of Medicare Enrollees	Minimum Submission Frequency
Greater than 100,000	Weekly
50,000 — 100,000	Bi-weekly
Less than 50,000	Monthly

EDS Submission Overview

Adjudicated Accepted and Denied encounters using 837 5010 format



MAOs and Other Entities

 Must be End-to-End Certified to submit production data



EDFES

Error Checking/Syntax Structure

Outputs Acknowledgement Reports within 24-48 hours

EDPS

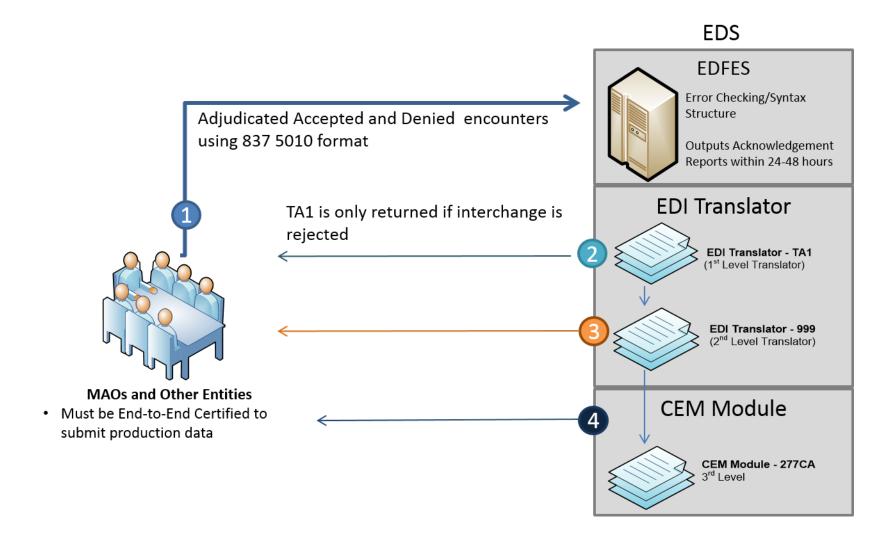


EDPS

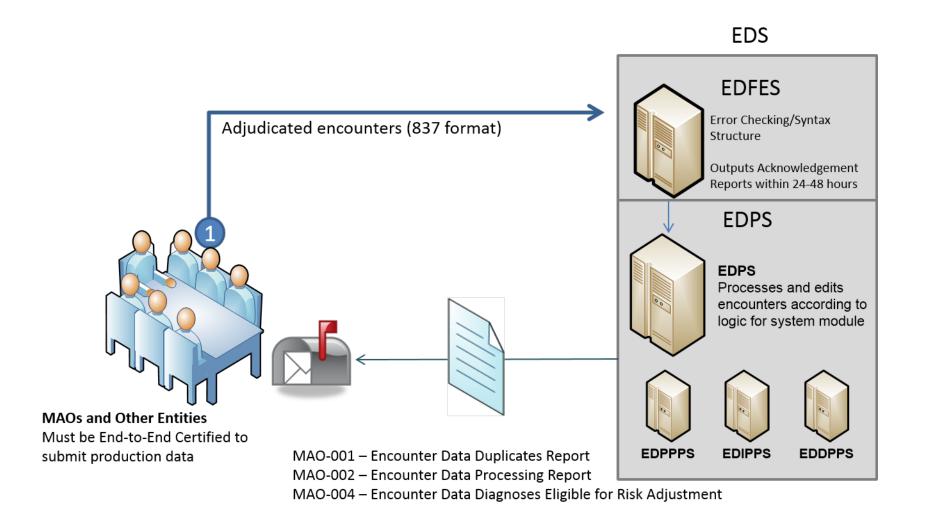
Processes and edits encounters according to logic for system module

Checks encounter data for logic and business rules

EDFES Submission Overview



EDPS Submission Overview





EDS Reports

EDS Management Reports

EDFES Acknowledgement Reports

EDFES Report Type	Description
TA1	Provides notification of syntax and formatting errors
999	Provides notification implementation compliance status
277CA	Provides a claim level acknowledgement of all encounters received

EDPS Processing Status Reports

EDPS Report Type	Description
MAO-001 Encounter Data Duplicates	Lists all encounters that received duplicate errors (98300, 98325, 98320, and 98315) *MAOs and other entities will not receive the MAO-001 report if there are no duplicate errors received on submitted encounters
MAO-002 Encounter Data Processing Status	Lists the accepted and rejected status of all encounters for claim and line levels along with error codes
MAO-004 Encounter Data Diagnoses Eligible for Risk Adjustment	Phase III MAO-004 reports will list all diagnoses from accepted professional, inpatient, and outpatient encounter records, and indicate which diagnoses are considered for risk adjustment



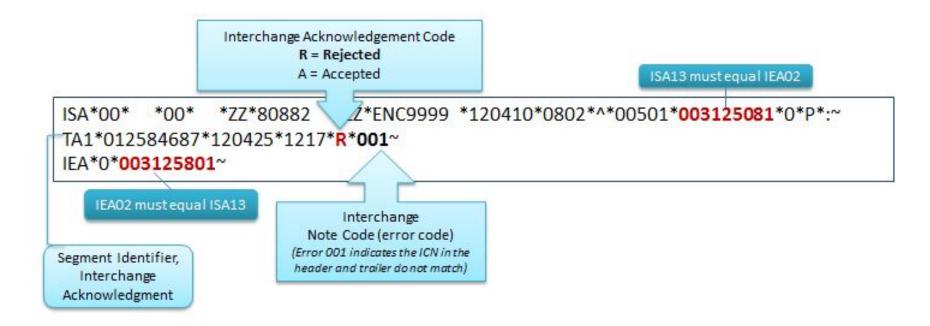
EDFES Acknowledgement Reports

TA1 Acknowledgement Report

- Upon receipt of the inbound 837, the EDI Translator performs syntax editing
- Issues detected in the ISA/IEA interchange will cause the 837 file to reject
 - MAOs must correct and resubmit the entire file
- A TA1 Acknowledgement report is generated if the transaction is rejected

TA1 Acknowledgement Report (continued)

 TA1 Acknowledgement Report with inconsistent Interchange Control Numbers (ICNs):



For EDS processing, a TA1 is generated only when there is a rejection

999 Acknowledgement Report

- The 999 Acknowledgement Report is generated following Common Edits and Enhancements Module (CEM) edits to verify the syntactical accuracy of data
 - -Identifies the processing status of functional groups (GS/GE) and transactions sets (ST/SE)
 - 999A = all transaction sets were accepted
 - 999P = partially accepted (at least one transaction set was rejected)
 - 999R = syntax errors were noted and submitter needs to correct/resubmit

999A Report Example

If an "A" is displayed in the IK5 and AK9 segments, the claim file is accepted and will
continue processing.

```
1 ISA*00* *00* *ZZ*80882 *ZZ*ENC9999 *120410*0802*^*00501*003125081*0*T*:~
2 GS*FA*80882*ENC9999*20120410*08021518*3112795*X*005010X231A1~
3 ST*999*112795001*005010X231A1~
4 AK1*HC*135*005010X222A1~
5 AK2*837*000000135*005010X222A1~
6 IK5*A~
7 AK9*A*1*1*1~
8 SE*6*112795001~
9 GE*1*3112795~
10 IEA*1*003125081~
```

 If an "R" is displayed in the IK5 and AK9 segments, an IK3 and an IK4 segment will be displayed.

```
17 AK2*837*000020860*005010X222A1~

18 IK3*SVD*31*2430*8~

19 CTX*CLM01:P2752560~

20 IK4*1**2*H9999~

21 CTX*SITUATIONAL TRIGGER***2330~

22 IK5*R*I5~

23 AK9*R*2*1*0~

24 SE*16*26654001~

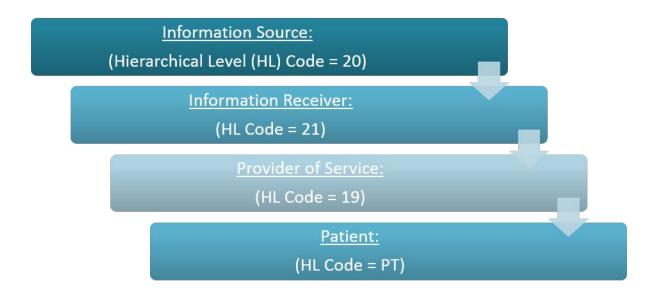
25 GE*1*3026654~

16A*1*003038950~
```

277CA Acknowledgement Report

- Returned to submitter for accepted encounter files or rejected encounter segments
 - Rejection responses based on edit failures detected by CEM
- Assigns an ICN for each accepted encounter

Note: Rejected encounters must be corrected and resubmitted in order to receive an ICN



277CA Acknowledgement Report (continued)

```
ISA*00* *00* *ZZ*10302 *ZZ*GA12345678 *140914*1105*^*0 0501*000000001*0*T*:~
                 GS*HN*10302*GA12345678*20140914*110505*1*X* 005010X214~
                 ST*277*00000001*005010X214~
                 BHT*0085*08*11257*20 140914*1355*TH~
                 HL*1**20*1~
                 NM1*PR*2*PALMETTO GBA SOUTH CAROLINA****46*80882~
  HL=20
                 TRN*1*1111333111113335555555001~
(Information
                                                                      "WQ = Accept: Indicates the
                 DTP*050*D8*20140914~
  Source)
                                                                        file was accepted at the
                 DTP*009*D8*20140914~
                                                                        receiver/submitter level
                 HL*2*1*21*1~
                 NM1*41*2*INTERNAL MED ASSOC*****46*GA12345678~
  HL=21
                 TRN*2*0001~
(Information
                 STC*A1:19:PR*20140914*WQ*7766.00~
 Receiver)
                 QTY*90*1~
                 QTY*AA*1~
                                                         Claim status category code (A1 = "The
                 AMT*Y J*5803.00~
                                                         claim/encounter has been received"): Claim
                 AMT*YY*1963.00~
                                                         status code (19 = "Entity acknowledges receipt
                                                         of claim/encounter"): Entity identifier code
                                                         (PR= "Payer")
            Number of claims accepted and
                     rejected
```

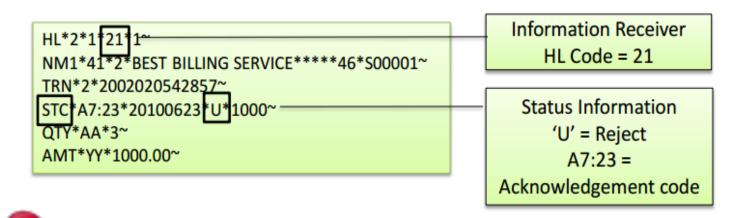
277CA Acknowledgement Report – ICN

"WQ = Accept: Indicates the file was accepted at the claim level

HL=PT (Patient – Claim Level HL*4*3*PT~
NM1*QC*1*SUMMER*BREEZE****MI*ABC123456789~
TRN*2*AR100839~
STC*A1:1:QC*20140914*WQ*7433~
REF*1K*1911290153580~
DTP*472*D8*20140816~

The REF Segment provides the ICN for accepted submissions

277CA Acknowledgement Report Overview



STC03 data element conveys whether the HL structures were accepted or rejected

- "U" = HL rejected
 - STC01 data element will list the Acknowledgement Code, Claim Status Category Code and the Claim Status Code
- "WQ" = HL accepted



EDPS Processing Reports

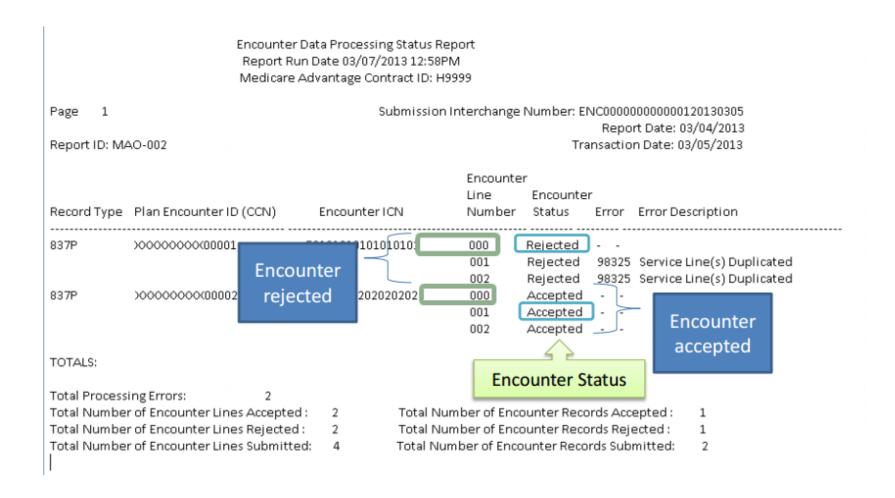
Report Layout

- MAO reports are delivered to submitters in a fixed length format and distributed by two methods:
 - Flat file
 - Formatted
- Flat file reports are categorized by:
 - Header record
 - Detail record
 - Trailer record

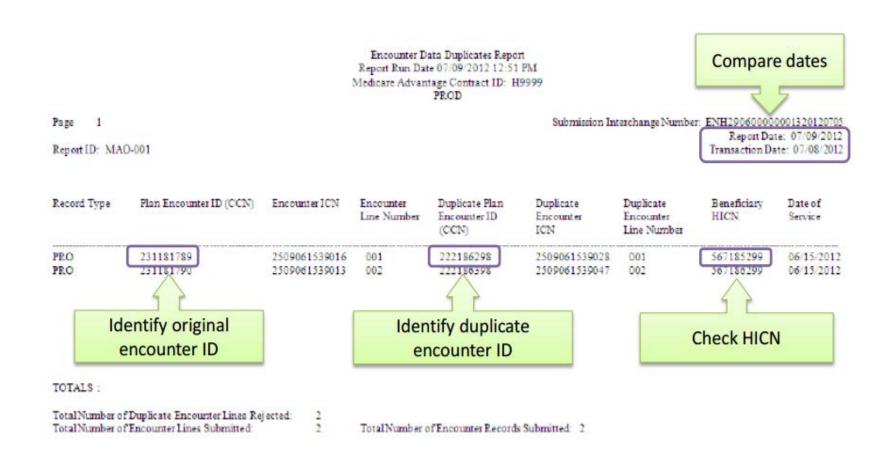
MAO-002 and MAO-001 Reports

- The MAO-002 Encounter Data Processing Status Report reports the status of all encounter service lines (accepted and rejected) in an encounter file along with error codes.
- The MAO-001 Encounter Data Duplicates Report provides information exclusively for rejected encounters and service lines that receive:
 - Error Code 98315 Linked Chart Review Duplicate
 - Error Code 98320 Chart Review Duplicate
 - Error Code 98325 Service Line(s) Duplicated
 - Error Code 98300 Exact Inpatient Duplicate Encounter

MAO-002 Encounter Data Processing Status Report



MAO-001 Encounter Data Duplicates Report





Submission Timelines

Risk Adjustment Payment Run Submission Deadlines

- For information on 2017 and 2018 payment run submission deadlines, refer to the most recent Health Plan Management System (HPMS) memos:
 - 4/27/2016 CORRECTION: Deadline for Submitting Risk Adjustment Data for Use in Risk Score Calculation Runs for Payment Years 2016, 2017, and 2018
 - 12/29/2016 Updated Deadline for Submitting Risk Adjustment Data for Use in Final 2016 Risk Score Run and Data Use in Mid-Year 2017 Risk Score Run

Questions & Answers





Closing Remarks

Commonly Used Acronyms

Acronym	Definition
ANSI	American National Standards Institute
CEM	Common Edits and Enhancements Module
CFR	Code of Federal Regulations
СРТ	Current Procedural Terminology
DOS	Date(s) of Service
EDDPPS	Encounter Data DME Processing and Pricing Sub-System
EDFES	Encounter Data Front-End System
EDIPPS	Encounter Data Institutional Processing and Pricing Sub-System
EDPPPS	Encounter Data Professional Processing and Pricing Sub-System
EDPS	Encounter Data Processing System
EDR	Encounter Data Record

Commonly Used Acronyms (continued)

Acronym	Definition
EDS	Encounter Data System
EODS	Encounter Operational Data Store
FERAS	Front-End Risk Adjustment System
FFS	Fee-for-Service
FTP	File Transfer Protocol
HCC	Hierarchical Condition Category
HCPCS	Healthcare Common Procedure Coding System
НН	Home Health
HIPPS	Health Insurance Prospective Payment System
ICN	Internal Control Number

Commonly Used Acronyms (continued)

Acronym	Definition
MAOs	Medicare Advantage Organizations
MARx	Medicare Advantage Prescription Drug System
MMR	Monthly Membership Report
MOR	Monthly Output Report
NPI	National Provider Identifier
PY	Payment Year
RAPS	Risk Adjustment Processing System
SNF	Skilled Nursing Facility
TR3	Technical Report Type 3 Implementation Guide

Resources

Resource	Resource Link
Centers for Medicare & Medicaid Services (CMS)	http://www.cms.gov
Customer Support and Service Center (CSSC) Operations	http://www.csscoperations.com csscoperations@palmettogba.com
Encounter Data Mailbox	encounterdata@cms.hhs.gov
Risk Adjustment Mailbox	riskadjustment@cms.hhs.gov
Technical Assistance Registration Service Center (TARSC)	http://www.tarsc.info/
Washington Publishing Company	http://www.wpc-edi.com/content/view/817/1
Medicare Advantage and Prescription Drug Plans Communications User Guide	http://www.cms.gov/Research-Statistics-Data- and-Systems/CMS-Information- Technology/mapdhelpdesk/Plan Communications User_Guide.html

Resources (continued)

Resource	Link
CMS 5010 Edit Spreadsheet	https://www.cms.gov/Regulations-and- Guidance/Guidance/Transmittals/
RAPS Error Code Listing and RAPS-FERAS Error Code Lookup	http://www.csscoperations.com/internet/cssc3.nsf/docscat/CSSC~CSSC%20Operations~Risk%20Adjustment%2OProcessing%20System~Edits?open&expand=1&navmenu=Risk^Adjustment^Processing^System
Plan Communications User Guide	http://www.cms.gov/Research-Statistics-Data-and- Systems/CMS-Information- Technology/mapdhelpdesk/Plan Communications User Guide.html
EDFES Edit Code Lookup	https://apps.csscoperations.com/errorcode/EDFS_Error CodeLookup
EDPS Error Code Look-up Tool	http://www.csscoperations.com/internet/cssc3.nsf/Docscat/CSSC~CSSC%20Operations~Medicare%20Encounter%20Data~Edits~97JL942432?open&navmenu=Medicare^Encounter^Data

Contact Us

 Additional questions may also be submitted following the webinar to:

EncounterData@cms.hhs.gov

or

RiskAdjustment@cms.hhs.gov

 Questions submitted to other CMS mailboxes will be forwarded to the risk adjustment or encounter data mailboxes as appropriate

Evaluation

A formal request for evaluation feedback will be sent at the conclusion of this session.

Please take a moment to note any feedback you wish to give concerning this session.

Your Feedback is Important.



Thank You!

Stay Connected with CMS

